THERMOSTATIC CONTROL UNITS

# THERMOSTATIC MIXING VALVE BASIC SERIES VTA370, VTA570

*The ESBE thermostatic mixing valves series VTA370 and VTA570 offer high flow capacity and high functionality in heating applications.* 







VTA370 External thread

Pump flange/ External thread

Rotating nut/ External thread



VALVES ARE DESIGNED FOR

0°08

ē

Series

**VTA370** 

VTA570 VTA370

VTA570

VTA370

VTA570

VTA370

VTA570

VTA370

VTA570 VTA370

VTA570

Temperature range

55°C

g

0

0

recommended of secondary alternative

External thread



Pump flange/

70°C

- 8

External thread



Rotating nut/ External thread

Application

Solar heating

Floor heating

Radiator heating

Cooling

Potable water, in line

Potable water, point of use

# OPERATION

The series VTA370 and VTA570 are the number one choice for heating and cooling applications. The valves provide a scald safe\* function, which is important in order to protect e.g. under floor heating pipes and also the floor itself from to uncontrolled rise of temperature.

## FUNCTION

The Valves have asymmetrical flow pattern and scaled safe\* function. Depending form valve version a mixing temperature can be set in following ranges: 10-30°C, 20-55°C or 30-70°C. The wax element reacts on the water temperature and moves the cone to mix cold and hot water achieving desired, set mixed temperature.

## VERSIONS

The valves are available with external thread, pump flange and rotary nut. Three different temperature ranges give possibility to choose right valve for the right application, e.g.: 10-30°C for cooling, 20-55°C for underfloor heating or 30-70°C for radiator heating. The valves are equipped with a big setting knob.

### MEDIA

These valves can handle the following types of media:

- Water
- Heating water
- Water with antifreeze additive (glycol  $\leq$  50% mixture)

\*) Scald safe means that in the case of a cold water failure, the hot water supply shuts off automatically.

### **TECHNICAL DATA**

Pressure class:	PN 10
Working pressure:	1,0 MPa (10 bar)
Differential pressure, mixing:	
VTA570	max. 0,3 MPa (3 bar)
VTA370	max. 0,1 MPa (1 bar)
Max. media temperature:	
Temp. range 10–30°C	65°C
Temp. range 20–55, 30–70°C	continuously 95°C
	temporarily 100°C
Min. media temperature:	0°C
Temperature stability:	
Temp. range 10–30°C	±2°C*
Temp. range 20–55, 30–70°C	±3°C**
Connection:	_External thread (G), ISO 228/1

### Material

Valve housing and other metal parts with fluid contact: Dezincification resistant brass. DZR \* Valid at unchanged cold/return water pressure, minimum flow rate 9 l/min. Minimum temperature difference between cold water inlet and mixed water outlet 3°C and recommended maximum temperature difference between return water and mixed water outlet: 10°C.

\*\* Valid at unchanged hot/return water pressure, minimum flow rate 9 l/min. Minimum temperature difference between hot water inlet and mixed water outlet  $10^{\circ}$ C and recommended maximum temperature difference between return water and mixed water outlet:  $10^{\circ}$ C.

#### PED 2014/68/EU, article 4.3

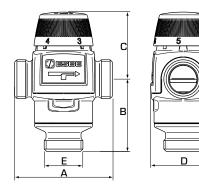
Pressure Equipment in conformity with PED 2014/68/EU, article 4.3 (sound engineering practice). According to the directive the equipment shall not carry any CE-mark.

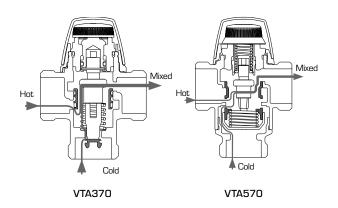




THERMOSTATIC CONTROL UNITS

# THERMOSTATIC MIXING VALVE BASIC SERIES VTA370, VTA570





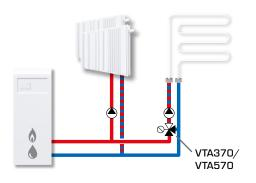
# SERIES VTA372/VTA572, EXTERNAL THREAD

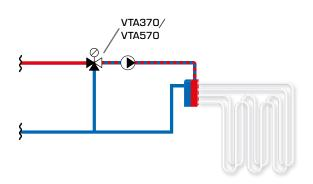
		-		Connection		Dime	nsion	Weight		
Art. No. Reference Temp. range Kvs*	Kvs*	E	А	В	С	D	[kg]	Replaces		
31700100	VTA572	10 - 30°C	4,5	G 1"	84	62	60	56	0,86	
31700400	VIA572	10-30 C	4,8	G 11⁄4"	G 11/4" 84 6		60	90	0,95	
31200100	VTA372	20 - 55°C	3,4	G 1"	70	42	52	46	0,44	
31702100	VTA572	20 - 55°C	4,5	G 1"	84 6	62	60	56	0,86	
31702200	VIADZ	20-55 C	4,8	G 11⁄4"		02			0,95	
31200400	VTA372	30 - 70°C	3,4	G 1"	70	42	52	46	0,48	31105400
31702500	VTA572	30 - 70°C	4,5	G 1"	84	62	60	56	0,86	31700300
31702600	31702600	30-70 6	4,8	G 1¼"	84	02	80		0,95	31700600

 $^{\star}$  Kvs-value in m³/h at a pressure drop of 1 bar

## **INSTALLATION EXAMPLES**

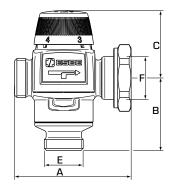
See the catalogue section "How to choose the correct installation/ position" for further information and connection examples.

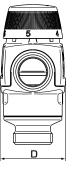


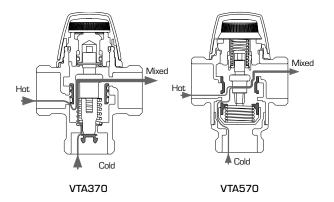




# THERMOSTATIC MIXING VALVE BASIC SERIES VTA370, VTA570







# SERIES VTA377/VTA577, PUMP FLANGE AND EXTERNAL THREAD

Art. No. Reference Te		Kvs*	Connection		Dimension				Weight	Note	
	Temp. range		Е	F	А	В	С	D	[kg]	NOLE	
31200200	VTA377	20 - 55°C	3,4	G 1"	PF 1½"	86	42	52	56	0,58	
31702300	VTA577		4,5	61"	PF 1/2"	100	62	60	56	0,99	

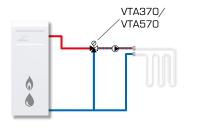
## SERIES VTA378/VTA578, ROTATING NUT AND EXTERNAL THREAD

Art. No. Reference Temp.	Tomp popula	Kuo *	Connection		Dimension				Weight	Note	
	Temp. range	Kvs*	E	F	А	В	С	D	[kg]	NOLE	
31200300	VTA378	00 550	3,4	G 1"	BN 1"	78	42	52	46	0,48	
31702400	VTA578	20 - 55°C	4,5	GT	RIN 1	93	62	60	56	0,91	
* Kug volug in m <sup>3</sup> /h at a processing drap of 1 han BE - Bump Flagge BN - Betating Nut											

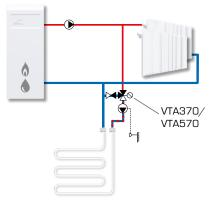
\* Kvs-value in  $m^3/h$  at a pressure drop of 1 bar PF = Pump Flange, RN = Rotating Nut

## **INSTALLATION EXAMPLES**

See the catalogue section "How to choose the correct installation/ position" for further information and connection examples.



VTA370/ VTA570



Heating

Cooling



THERMOSTATIC CONTROL UNITS

# **THERMOSTATIC MIXING VALVE** BASIC SERIES VTA370, VTA570

## CAPACITY DIAGRAM

